12VDC Solar Residential Linear Actuator

LA412PKGU



It's Time to Make Gate Safety a Priority





controls



LiftMaster



Unrivaled Performance, **Safety and Accessibility**

Built to deliver unsurpassed safety and performance, our 2016 UL Listed Gate Operators and Monitored Safety Entrapment Devices provide peace of mind for every gate application.



NOW INCLUDED: Monitored Retro-

Reflective Photo Eye

(LMRRU)



FEATURES

LED DIAGNOSTIC DISPLAY Simplifies installation and troubleshooting.



SOLAR-OPTIMIZED ULTRA-RELIABLE SYSTEM Delivers power when you need it most and is extremely power efficient at all other times to maximize solar performance.

WIRELESS DUAL-GATE COMMUNICATION Eliminates expensive conduit costs and unsightly driveway scars.

BI-PART DELAY Monitors and adjusts speed and position of each wing to ensure it closes correctly.

SYNCHRONIZED CLOSE Simultaneously closes gates.

WITH OPTIONAL EXPANSION BOARD

PROGRAMMABLE AUXILIARY RELAYS Easily add additional features, such as warning lights/alarms.

ANTI-TAILGATE Prevents unauthorized access. Gate will pause when closing as vehicle pulls onto interrupt loop or breaks photo beam. Once vehicle backs up, gate will continue to close.

QUICK CLOSE Closes the gate immediately after a vehicle pulls off the interrupt loop.

HOMELINK[®] COMPATIBLE Version 4 and higher.

SECURITY+ 2.0[®] ON-BOARD RADIO RECEIVER Up to 50 remote controls (unlimited with 811LM/813LM).

SPECIFICATIONS

POWER

Solar-powered system accepts up to 30W 12V solar panels.

ACCESSORY POWER 24VDC 500mA output. Switched and unswitched power.

MONITORED SAFETY INPUTS 3 Main Board, 3 Optional Expansion Board.

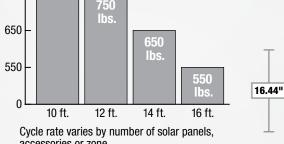
TEMPERATURE SPECIFICATIONS -4°F (-20°C) to 140°F (60°C).

UL USAGE CLASSIFICATION I, II, III, and IV.

GATE TRAVEL SPEED 90-degree opening in 23-24 seconds.

©2015 LiftMaster. All Rights Reserved. 845 Larch Ave., Elmhurst, IL 60126

LiftMaster.com LMGTBRLA2U 8/15



CONSTRUCTION

12VDC continuous-duty motor.

See Solar Daily Cycle Rate Chart by Zone

Precision machined all-metal gear drive.

OPERATOR DUTY RATING

WORM GEAR REDUCTION

Standard control box 13 lbs.

Includes (2) 7Ah batteries

RECOMMENDED CAPACITIES

weighing up to 850 lbs.

850 I

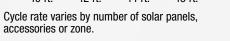
750

Rated for gates up to 16 ft. in length or

OPERATOR WEIGHT

Actuator arm 19 lbs.

P3 MOTOR®



CGI IS AN ISO9001 REGISTERED COMPANY

CULUS CIDA DASMA IC/FCC

CGI reserves the right to make design or specification changes without notice

Certified



LA412CONTU 13 lbs.

14.38"

12VDC Solar Residential Linear Actuator LA412PKGU









LA412PKGU: Setting the New Standard with Best-in-Class Features

Super-Efficient. Solar-Powered System delivers power when you need it most and is extremely efficient at all other times.

Soft Start/Stop and Mid-Travel Reversal extends operator and hardware life in heavy-gate applications.

Keyed Manual Disconnect when unlocked, allows gate to be operated manually.

Inherent Reversing Sensor detects obstructions or increased loads. Reverses gate when closing or stops/ reverses the gate when opening

IDEAL FOR

Ornamental or large swing gates and rural gate applications.

WARRANTY Two years.

Fire Department Compliance allows gate to auto open upon battery depletion.

Commercial-Duty Cast Aluminum Housing with Heavy-Duty DC Motor powerful enough to perform in the most demanding applications.

Surge Suppression provides industrial surge and lightning protection against strikes up to 50 feet away.



New 2016 UL 325 Gate Guidelines

LiftMaster is committed to helping the industry design, install and service safe gate applications that are tested and certified to meet the most stringent industry safety standards.

What You Need to Know:

- Two monitored safety entrapment protection devices
- Gate Operator
- - of external entrapment protection devices.
 - New regulations go into effect January 2016.

Safety Accessories





Monitored Retro-Reflective Photo Eye (LMRRU)

- Sensing distance up to 50 ft... NEMA 4X.
- Hoods come standard.

Monitored Through-Beam

Photo Eyes (LMTBU)

- Wireless network mode eliminates the need to wire between operators in dual-gate applications.
- · Sensing distance up to 90 ft., NEMA 4X.
- Hoods come standard.

*Only LiftMaster Monitored Photo Eyes or Edge Sensors may be used with this operator to meet the 2016 UL 325 Standard.

Exclusively LiftMaster®: What Sets Us Apart



days of standby power.

Security+ 2.0°

Secures and safeguards your property Access your property quickly with by providing a solar charge to the Security + 2.0[®] Technology that utilizes battery-run system for up to 126 a tri-band signal that virtually eliminates interference and offers extended range each time the remote control is used.



Securely control and monitor your Gate Operator from anywhere and get activity notifications through the MvQ[®] app.



LiftMaster has designed its own purpose built motor to meet the exact requirements needed to open and close your gate.

Add to Your System





Plug-in Loop Detector (LOOPDETLM) (requires use of optional Expansion Board) Ensures vehicles are easily identified to exit property or interrupt gate travel if a vehicle is in its path.

Internet Gateway (828LM)** Connects your MyQ[®]-Enabled Gate Operator to the Internet with this device and the free MyQ app.

Power-efficient design uses less power to maximize cycles when operating on Battery Backup.

*** MultiCode is a registered trademark of Nortek Security & Control LLC ** Internet Gateway Accessory functionality is dependent on communication with a MyQ®-Enabled Gate Operator. MyQ Technology communication can be limited by distance and type of exterior building materials. A general range estimate is 300 ft.

must be installed at each entrapment point, including: - The inherent reversing system built in to each LiftMaster

- LiftMaster Monitored Photo Eyes and/or Edge Sensors* Gate operators will now monitor for fault conditions

LiftMast

Monitored Wireless Edge Kit

transmission provides industry-

2 resistive edges per transceiver.

leading battery life (2 years).

• Sensing distance up to 130 ft.,

· Compatible with LiftMaster

Monitored Edges.

Accepts up to 4 transceivers,

(LMWEKITU)


NEMA 4X.

Low-energy Bluetooth[®]



Monitored Safety Inputs

Come standard with the LA412PKGU.



 Includes 3 Monitored Safety Inputs to cover all entrapment points. (Add 3 inputs with optional Expansion Board)



Wireless Commercial Keypad (KPW250)

Sleek, zinc-alloy metal front cover is extremely durable. Electronics encapsulated for reliable outdoor use. Compatible with Security+ 2.0[®], Security+® and Linear MultiCode®.*** 250-code capacity.



2-Button and 4-Button Security+ 2.0[®] Learning Remote Controls (892LT/894LT)

Can learn or clone other LiftMaster codes or frequencies.